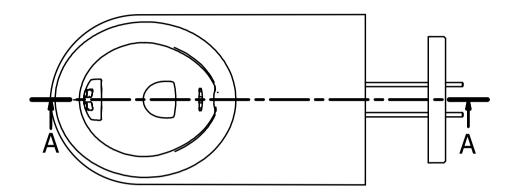


REVISION HISTORY				
REV	DATE	DESCRIPTION	BY	CHKD
2	09/06/2022	ECN2022-0264	BS	RD

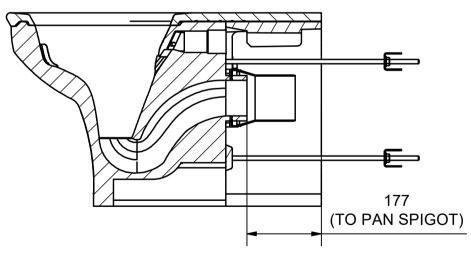


NOTES:

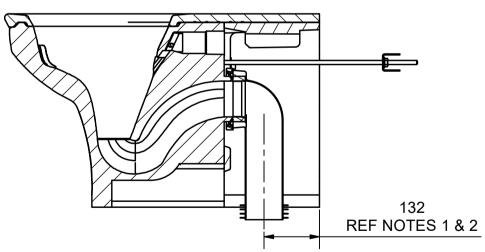
- 1. THE UPPER REAR FIXINGS & FOUR FLOOR FIXINGS WOULD BE USED WHEN A 90° WC CONNECTOR IS FITTED.
- 2. THE 90° WC CONNECTOR DIMENSIONS ARE BASED UPON PLASTEC 11510 PRODUCT. A STRAIGHT WC CONNECTOR OPTION WOULD BE PLASTEC 11405.

WC PAN CONNECTORS FOR WASTE ARE NOT INCLUDED, SHOWN FOR ILLUSTRATIVE PURPOSES ONLY.





A-A 90' WC CONNECTOR



2020 Copyright this drawing is the property of wallgate limited and is issued on the strict understanding that the information contained will not be reproduced, copied or used without prior agreement of wallgate lite



E:WASTE CONNECTOR

Drg No: CWC-156-AST-NZ Model/Client/Project:

MATERIAL: POLYESTER SOLID

SURFACE

FINISH: SATIN POLISH

Limits: (unless stated)

- ± 0.10mm (machined)
- ± 2.00mm (pattern)
- ± 5.00mm (moulded)

All dimensions in mm, ± 0.25mm (sheetmetal) All angles 90 (unless stated)

Scale: